

GOVERNMENT OF KARNATAKA

DEPARTMENT OF HEALTH & FAMILY WELFARE

COVID-19

MEDIA BULLETIN

DATE: 18-05-2023

The first case of Corona Virus infection, which has caused a pandemic resulting in catastrophic health implications and human miseries throughout the globe, was detected in state on 08.03.2020. It was a case of international traveler returning to Bengaluru Urban.

A robust surveillance system with elaborate contingency plan is in place for limiting the spread of the disease.

In the fight against COVID-19 pandemic an effective intervention in the form of COVID vaccination has been implemented in Karnataka since January 16th 2021 as per Government of India operational guidelines.

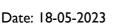
The state is addressing the ongoing challenge of COVID 19 through the 5 pillars of Management i.e., "Test-Track-Treat-Vaccinate and Adherence to COVID Appropriate Behaviour".

1	Today's Discharges	63
2	Total Discharges	4047375
3	Today's Tests Conducted	9886
4	Total Tests Conducted	70808017
5	Today's Positives	72
6	Total Active Cases	277
7	Deaths Reported Today	0
8	Total Covid Deaths	40311
9	Total Positive Cases	4088005
10	Positivity Rate for the day	0.72%
11	Weekly Total Positivity Rate [#]	1.09%
12	Case Fatality Rate (CFR) for the day	0.00
13	Weekly Case Fatality Rate [#]	0.00


From 12-05-2023 to 18-05-2023

		СИМИ	LATIVE					
SI. No	Intl Airport	No of Intl flights	No of passengers	Passenger tested	Result Recived	Positive Reports	Positive (May -2023)	Positive since 2020
1	Bengaluru	30	6058	134	115	0	9	3668
2	Managaluru	5	797	18	0	0	0	678

	Particulars	Cumulative
Α	Total Passengers screened at Air ports	2942097
В	Total Passengers tested at Airports	85524









COVID-19 Vaccination coverage report as on 18.05.2023 (3:30 PM) Source: CoWIN Portal district wise report							
	Day 852 (till 3:30 PM)	Cumulative (16.01.2021 to 18.05.2023)					
Achievement of HCW 1st dose	0	766654					
Achievement of HCW 2nd dose	0	767122					
Achievement of HCW Precaution Dose	0	545259					
Achievement of FLW 1st dose	0	946409					
Achievement of FLW 2nd dose	0	949625					
Achievement of FLW Precaution Dose	0	610748					
Achievement of 12-14 years 1st dose	0	2325336					
Achievement of 12-14 years 2nd dose	0	2150877					
Achievement of 15-17 years 1st dose	0	2816437					
Achievement of 15-17 years 2nd dose	0	2719848					
Achievement of 18-44 years 1st dose	0	29396804					
Achievement of 18-44 years 2nd dose	0	29576413					
Achievement of 44-59yrs 1st dose	0	11601260					
Achievement of 44-59yrs 2nd dose	0	11776644					
Achievement of above 60 years 1st dose	0	7321569					
Achievement of above 60 years 2nd dose	0	7450863					
Achievement of 18+ years Precaution Dose	1	6716687					
Achievement of 60+ years Precaution Dose	0	3711336					
Achievement of > 45 years 1st dose	0	18922829					
Achievement of > 45 years 2nd dose	0	19227507					
Total 1st dose administered	0	55174469					
Total 2nd dose administered	0	55391392					
Total Precaution Doses administered	1	11584030					
Total Achievement	1	122149891					
Severe AEFIs	0	2					
Serious AEFIs	0	23					

LABORATORY DATA

Test done details -17-05-2023							
Date	Rapid Antigen Detection Test	RT PCR & Other methods	Total Test				
Today	4716	5170	9886				
Cumulative Total (For 2023 till today)	446288	631181	1077469				
Cumulative Total (For 2022)	3165442	9977684	13143126				
Cumulative Total (For year 2021)	6954678	35436679	42391357				
Cumulative Total (for year 2020)	3726803	10469262	14196065				
Cumulative Total (Tilldate)	14293211	56514806	70808017				

	Genome Sequencing COVID -19 Variants identified till date.											
SI. No.	VoC/VoI		2021- Dec-	Jan-202	Jan-2022- Dec-2022		n-2022- Dec-2022 Jan-Mar-2023		Apr-23		Grand Total	
	vac/vai	VOC reported	% contribution	VOC reported	% contribution	VOC reported	% contribution	VOC reported	% contribution	VOC reported	% contribution	
1	Alpha	156	3.50%	-	-					156	0.78%	
2	Beta	8	0.20%		-					8	0.03%	
3	Delta & its Sublineages	4027	90.70%	599	4.02%					4626	23.09%	
4	Others (ETA/kappa/ pango)	184	4.10%	961	6.45%	115	26.86%	32	11.30%	1292	6.45%	
5	Omicron of Which	66	1.50%	13319	89.50%	313	73.13%	251	88.69%	13949	69.63%	
5a	BA 1.1.529	62	93.90.%	1809	13.58%	2	0.63%			1873	13.42%	
5b	BA1	4	6.10%	132	0.99%					136	0.97%	
5c	BA2	-		9904	74.53%	16	5.11%			9920	71.11%	
5d	BA3	-	-	19	0.14%		0.00%	2	0.79%	21	0.15%	
5е	BA4	•	-	102	0.76%	0	0.00%			102	0.73%	
5F	BA5	-	-	1132	8.49%		0.00%			1132	8.11%	
	(i) XBB			221	1.65%	295	94.24%	158	99.20%	765	5.48%	
	Total	4441		14879		428		283		20031		

^{*}Data received from SSU.









Programmatic Updates

Mental Health Counselling Data (held on 17.05.2023)

No of patients counselled	Cumulative No of patients counselled
0	2808459

1	Karnataka has operationalised State Control Room & District Control Room for real time monitoring, address COWIN portal issues, AEFI queries and media scanning.
02	"Corona Watch" Mobile AP-P- can be downloaded from https://covid19.karnataka.gov. in In this app you can see
	the spots visited by Positive Patients up to 14 days Prior to testing Positive. Also, it shows the nearest First
	Respondent Hospitals and Helpline numbers.
03	During the COVID-19 lockdown period, for assisting public on fever, cold, cough & respiratory Problems
	a unique helpline Number 14410 called "Apthamitra" has been started by Government of Karnataka. 210 lines
	have been reserved for receiving calls of COVID-19.
04	To know the Result of the Covid test using SRF ID, please followthe link-
	https://www.covidwar.karnataka.gov.in/service1

Appeal to Public: Any individual who has been in personal contact with COVID-19 infected person must remain in Home Isolation irrespective of having any symptoms or not. Also, should self-notify if symptomatic to nearest Government Hospital or free call "Aptamitra" Helpline 14410. Follow COVID appropriate behavior such as maintain personal hygiene, wear mask covering both nose and mouth, use tissue paper/handkerchief while coughing or sneezing, frequently wash hands with soap and water or use hand sanitizer, maintain social distance and avoid attending mass social gatherings etc.,

All the Guidelines and Advisories are available at State Health and Family Welfare Department Website:

https://karunadu.karnataka.gov.in/hfw/kannada/Pages/covid-19.aspx

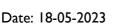
Govt. of Karnataka Official COVID-19 Information Website:

http://covid19.karnataka.gov.in

Date: 18-05-2023

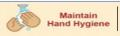
COVID-19 Vaccination Program Information:

District wise COVID-19 vaccination coverage Cumulative till 18.05.2023, 3:30 PM (Source: District wise coverage in CoWIN Portal) Achievement of 12-14 Achievement of 15-17 ment of 18-44 Achievement of 45+ years **Total Achievement** District of 60+ years of 18+ years Total Doses 1st Dose 2nd Dose 1st Dose 2nd Dose Precaution Dos 1st Dose 1st Dose 2nd Dose 1st Dose 2nd Dose 1st Dose 2nd Dose BBMP 382052 373683 Belagavi Mysore Bellary Tumkur Kalahurni Vijavapura Dakshina Kannada Dharwad Hassan Bagalkot Mandya Bangalore Urban Chitradurga Shimoga Ridar Davanagere Kolar Haveri Koppal Uttar Kannada Udupi Chikkaballapur Yadgir Bangalore Rural Ramanagara Chikamagalur Gadad Chamarajanaga Kodagu Total 2325336 2150877







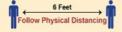




	Districtwise Abstract of COVID-19								
SI. No	District Name	Today's Positives	Total Positives	Today's Discharges	Total Discharges	Total Active Cases	Today's Reported Covid Deaths	Total Covid Deaths	Death due to Non-Covid reasons
1	Bagalakote	0	41320	3	40949	2	0	369	0
2	Ballari	0	117800	0	115997	8	0	1793	2
3	Belagavi	0	101943	0	100935	0	0	1006	2
4	Bengaluru Rural	5	80813	2	79883	16	0	914	0
5	Bengaluru urban	41	1886563	37	1869410	153	0	16999	1
6	Bidar	0	30117	0	29693	0	0	420	4
7	Chamarajanagara	0	44473	0	43934	0	0	528	11
8	Chikkaballapura	0	56261	0	55797	1	0	462	1
9	Chikkamagaluru	0	58292	0	57884	1	0	407	0
10	Chitradurga	0	46716	0	46474	0	0	242	0
11	Dakshina Kannada	0	137319	1	135450	4	0	1855	10
12	Davanagere	1	58508	0	57878	1	0	629	0
13	Dharwada	1	86534	0	85112	2	0	1413	7
14	Gadag	0	30727	0	30386	2	0	339	0
15	Hassana	0	146018	0	144702	5	0	1309	2
16	Haveri	0	27304	0	26628	0	0	676	0
17	Kalaburagi	1	78016	1	77117	4	0	895	0
18	Kodagu	0	50929	0	50574	0	0	354	1
19	Kolara	0	64387	0	63720	0	0	667	0
20	Koppala	0	41621	0	41076	0	0	545	0
21	Mandya	1	102528	0	101815	1	0	712	0
22	Mysuru	8	234508	0	231914	18	0	2576	0
23	Raichuru	0	46485	0	46113	2	0	370	0
24	Ramanagara	0	31352	0	31003	0	0	349	0
25	Shivamogga	9	86170	14	84973	46	0	1150	1
26	Tumakuru	0	160983	1	159758	0	0	1225	0
27	Udupi	2	96510	1	95955	5	0	550	0
28	Uttara Kannada	2	72312	3	71488	4	0	820	0
26	Vijayanagar	1	149	0	147	2	0	0	0
30	Vijayapura	0	41283	0	40760	0	0	523	0
31	Yadagiri	0	30028	0	29817	0	0	211	0
32	Others*	0	36	0	33	0	0	3	0
	Total	72	4088005	63	4047375	277	0	40311	42











Annexure - I

Today's Discharges							
SI.No	District Name	Total	Patient Number*				
1	Bagalakote	3	4144396 4144400 4144402				
2	Ballari	0	0				
3	Belagavi	0	0				
4	Bengaluru Rural	2	4144370 4144440				
5	Bengaluru Urban	37	4144387 4144389 4144390 4144399 4144415 4144416 4144418 4144420 4144421 4144422 4144423 4144425 4144368 4144371 4144372 4144373 4144375 4144376 4144377 4144378 4144379 4144426 4144427 4144428 4144429 4144380 4144381 4144382 4144384 4144385 4144395 4144475 4144568 4143777 4143856 4144104 4144108				
6	Bidar	0	0				
7	Chamarajanagara	0	0				
8	Chikkaballapura	0	0				
9	Chikkamagaluru	0	0				
10	Chitradurga	0	0				
11	DakshinaKannada	1	4144419				
12	Davanagere	0	0				
13	Dharwada	0	0				
14	Gadag	0	0				
15	Hassana	0	0				
16	Haveri	0	0				
17	Kalaburagi	0	0				
18	Kodagu	1	4144417				
19	Kolara	0	0				
20	Koppala	0	0				
21	Mandya	0	0				
22	Mysuru	0	0				
23	Raichuru	0	0				
24	Ramanagara	0	0				
25	Shivamogga	14	4144435 4144462 4144465 4144469 4144470 4144478 4144479 4144481 4144482 4144483 4144485 4144486 4144487 4144491				
26	Tumakuru	1	4144530				
27	Udupi	1	4144484				
28	Uttara Kannada	3	4144468 4144627 4144632				
29	Vijayanagar	0	0				
30	Vijayapura	0	0				
31	Yadagiri	0	0				
	Total	63					

^{*} Patient numbers are State P Code

Annexure – 2

No COVID-19 Death reported today.





